

4Q 2015 Investor Presentation

March 2016

Forward-Looking Statements

This presentation contains "forward-looking statements" which are made pursuant to the safe harbor provisions of the Private Securities Litigation Reform Act of 1995. The forward-looking statements are based on the Company's current expectations and beliefs concerning future developments and their potential effects on the Company. There can be no assurance that actual developments will be those anticipated by the Company. Actual results may differ materially from those projected as a result of significant risks and uncertainties, including non-receipt of the expected payments, changes in interest rates, effect of the performance of financial markets on investment income and fair values of investments, development of claims and the effect on loss reserves, accuracy in projecting loss reserves, the impact of competition and pricing environments, changes in the demand for the Company's products, the effect of general economic conditions, adverse state and federal legislation, regulations and regulatory investigations into industry practices, developments relating to existing agreements, heightened competition, changes in pricing environments, and changes in asset valuations. The Company undertakes no obligation to publicly update any forward-looking statements as a result of events or developments subsequent to the presentation.



Argo Group at a Glance

Exchange / Ticker:

NASDAQ / "AGII"

Share Price:

\$57.21

Market Capitalization:

\$1.6 billion

Quarterly Dividend / Annual Yield:

\$0.22 per share / 1.5%

Gross Written Premium:

\$2.0 billion

Capital:

\$2.0 billion

Analyst Coverage:

Raymond James (Strong Buy) – Greg Peters
Piper Jaffray (Overweight) – Dan Farrell
Compass Point (Neutral) – Ken Billingsley
Dowling & Partners (Neutral) – Aaron Woomer
KBW (Market Perform) – Meyer Shields
William Blair (Market Perform) – Adam Klauber

Atlanta • Bermuda • Boston • Brussels • Chicago • Dallas • Denver • Dubai • Fresno • Hamilton Township • Houston Irvine • Jersey City • London • Los Angeles • Malta • New York • Paris • Peoria • Portland • Richmond • Rio de Janeiro Rockwood • San Antonio • San Francisco • Sao Paulo • Scottsdale • Seattle • Singapore • Springfield • Zurich

Leading Specialty Franchise

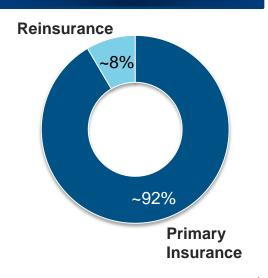
Argo Franchise Overview

- Global underwriter of specialty insurance & reinsurance
- Strategically located in major insurance centers
 - U.S., Bermuda and London
- Established presence in attractive markets
 - Leader in U.S. Excess & Surplus Lines
 - Top Quartile Lloyd's Syndicate by stamp
 - Strong core Commercial Specialty franchise
 - Leading Bermuda reinsurance & excess casualty platform
- Diversified by geography, product & distribution
- Broad and strong producer relationships
 - Agents, brokers, wholesalers, and coverholders
- "A" (excellent) A.M. Best rating

2015 GWP by Business Mix



2015 GWP by Business Type





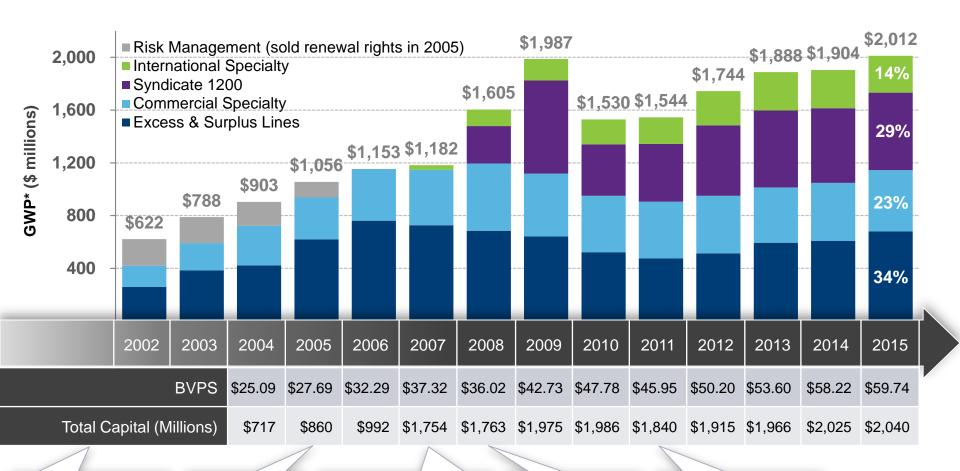
Strategy Aligned Toward Shareholder Value

- Sustainable competitive advantage
 - Niche markets
 - Underwriting expertise
 - Superior customer service
 - Product innovation
- Profitable organic & strategic growth
 - Profitable through cycles
 - Key underwriters/teams
 - Deals that meet stringent criteria
- Deep, tenured management team
- Active capital management

Maximize
Shareholder
Value
through
growth in
Book Value
per Share



Evolution of Growth and Diversification



2001

- Acquired Colony and Rockwood
- Founded Trident (Public Entity)

2005

Sold Risk
 Management
 business

2007

- Rebranded Argo Group
- Completed acquisition in Bermuda
- Formed Argo Re

2008

 Acquired Lloyd's Syndicate 1200

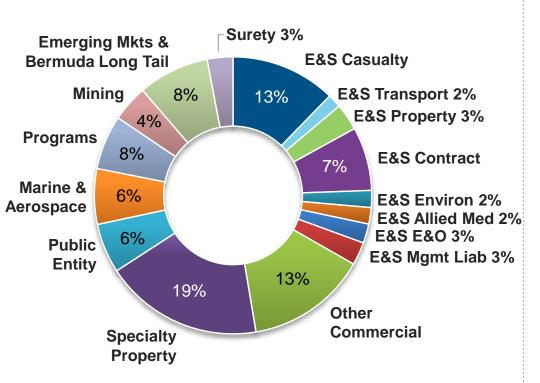
2011

 Established local presence in Brazil

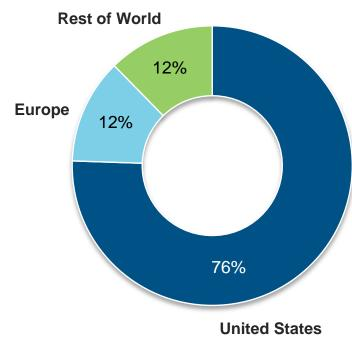


Argo Group Business Mix (\$2.0b in GWP)

GWP by Product



GWP by Geography





Multi-Channel Distribution Strategy

		<u>Retail Broker /</u> <u>Agent</u>	<u>General</u> <u>Agency</u>	<u>Wholesale</u> <u>Broker</u>	<u>Lloyd's</u> <u>Market</u>	<u>Reinsurance</u> <u>Broker</u>
	Rockwood	Х				
a	Argo Insurance	х				
nerci sialty	Trident	х				
Commercial Specialty	Surety	х		X		
ŏ"	Commercial Programs	х				
	Alteris		X			
	Contract		Х			
nes	Transportation		X			
iJ sr	Casualty			X		
urplt	E&O	X		x		
დ	D&O	X		x		
Excess & Surplus Lines	Environmental			x		
Exc	Allied Medical	Х		х		
	Specialty Property			X		
ø.	Liability				х	
Syndicate 1200	Property				х	
synd 12	Aviation				х	
(O)	Marine				Х	
la /	Excess Casualty	Х		X		
International Specialty	Professional Liability	x		x		
	Emerging Markets	X		X		
	Reinsurance					Х



Maximizing Shareholder Value – BVPS Growth



(1) Book value per common share:

ARGO GROUP

- Adjusted for June 2013 and March 2015 stock dividend
- 2008-2011 restated to reflect adoption of ASU 2010-26 (related to accounting for costs associated with acquiring or renewing insurance contracts); 2007 and prior not restated
- 2006 and prior years adjusted for PXRE merger
- 2003-2006 includes impact of Series A Mandatory Convertible Preferred on an as-if converted basis. Preferred stock fully converted into common shares as of Dec. 31, 2007
- (2) Price / book represents the high for the YTD period

Substantial Growth and Financial Strength

Scale (\$m)	2002	2006	2015	'02-'15 Factor	
Gross Written Premiums	\$622.1	\$1,155.6	\$2,012.1	3.2x	
Net Written Premiums	484.0	847.0	1,402.1	2.9x	
Net Earned Premiums	378.4	813.0	1,371.9	3.6x	

Financial Strength (\$m)	2002	2006	2015	'02-'15 Factor	
Total Assets	\$2,208.9	\$3,721.5	\$6,630.1	3.0x	
Total Investments	1,181.3	2,514.1	4,115.7	3.5x	
Shareholder's Equity	327.7	847.7	1,668.1	5.1x	
BVPS ¹	\$19.34	\$32.29	\$59.74	3.1x	
Total Capital	\$327.7	\$992.0	\$2,039.8	6.2x	
Debt+TRUPs / Total Capital	0.0%	14.5%	18.2%		
A.M. Best Rating	Α	Α	А		



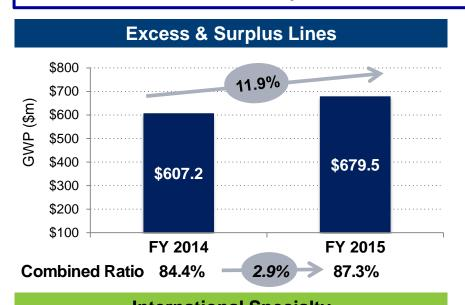
⁽¹⁾ Book value per common share:

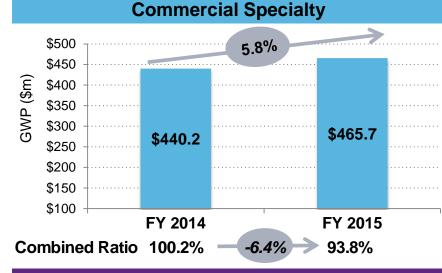
Adjusted for June 2013 and March 2015 stock dividend

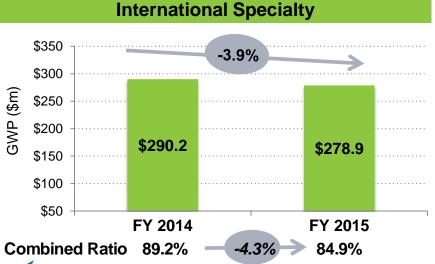
⁻ Adjusted for DARE merger and includes impact of Series A Mandatory Convertible Preferred on an as-if converted basis. Preferred stock fully converted into common shares as of Dec. 31, 2007

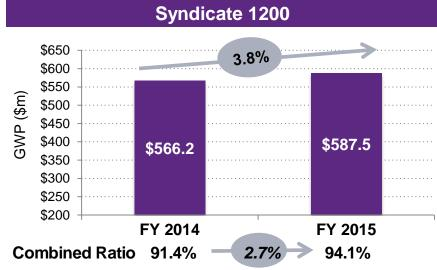
2015 YoY Gross Written Premium & Combined Ratio

Consolidated GWP up 5.6% and Combined Ratio improved 1.0% in 2015 vs. 2014



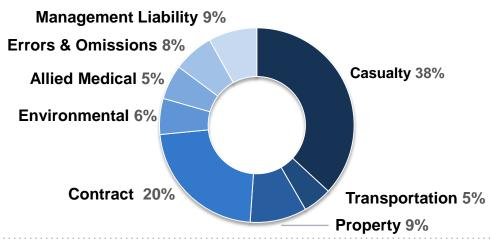






Excess & Surplus Lines Segment (34% of GWP)

GWP by Business Unit (2015)

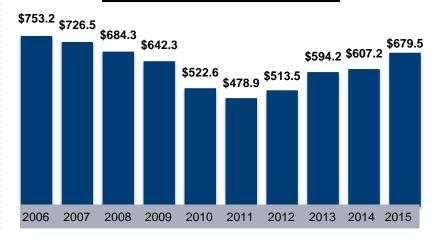




About Us

- Leader in U.S. Excess & Surplus Lines
- Strong relationships with national, local and regional wholesale brokers
- Seasoned U/W expertise is a competitive advantage
- Target all sizes of non-standard (hard-to-place) risks, with focus on small/medium accounts
- Underwrites on both admitted & non-admitted basis and across all business enterprises via two brands:
 - Colony Specialty
 - Argo Pro

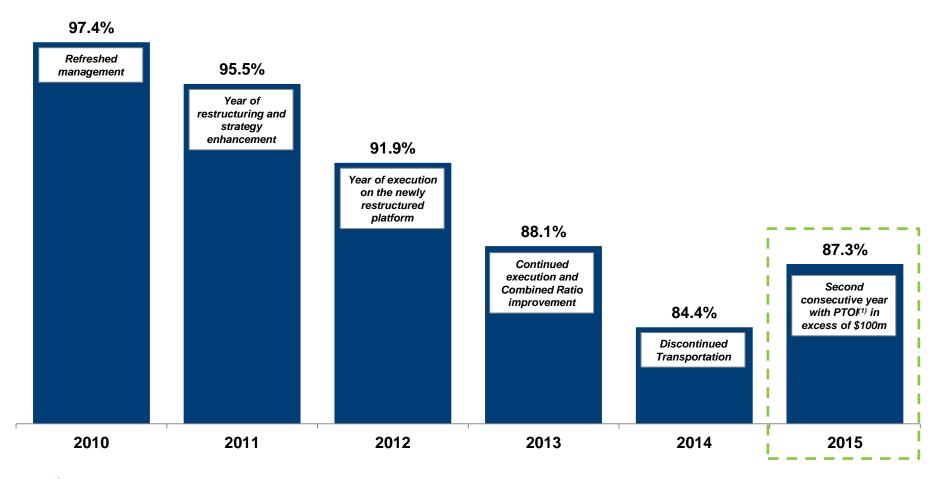
Gross Written Premium





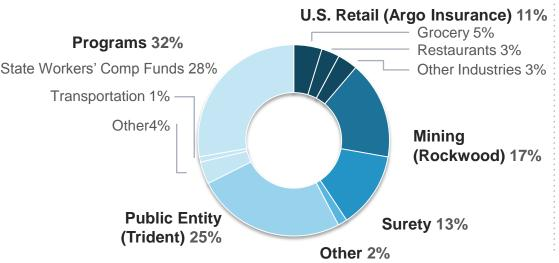
E&S Operating Platform Enhancement

Restructuring initiatives and strategy enhancement has enabled Argo to become an industry-leading E&S underwriter



Commercial Specialty Segment (23% of GWP)

GWP by Business Unit (2015)



PTOI(1) & Combined Ratio \$61.3 \$1.4 \$25.2 \$15.5

About Us

- Business primarily placed through retail distribution partners
- Argo Insurance designs customized commercial insurance programs for retail grocery stores
- Trident One of the largest specialty commercial insurance providers for small to middle market public-sector entities in the U.S.
- Rockwood Leading provider of workers compensation for the coal mining industry
- Surety Top 25 surety writer
- Programs underwrites select specialty programs and provides fronting for State-sponsored funds

Gross Written Premium





89.4% 88.7% 96.5%

2007

2008

2006

95.6%

2009

2010

2011

2014

2015

2013

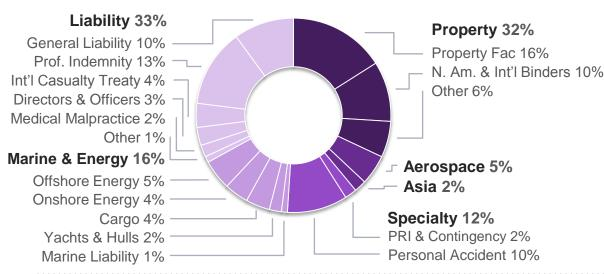
(\$18.9)

2012

98.1% 108.3% 115.1% 97.8% 100.2% 93.8%

Syndicate 1200 Segment (29% of GWP)

GWP by Business Unit (2015)

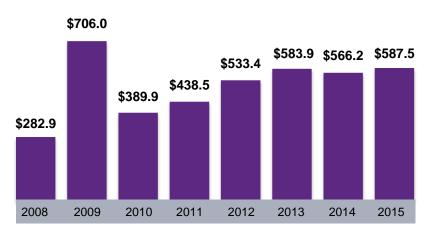


About Us

- Well-established multi-class platform at Lloyd's of London
- N. Am. & Int'l Binders 10% Ranks among the largest
 Other 6% Syndicates at Lloyd's by Stamp
 Capacity
 - Lloyd's market ratings:
 - 'A' (Excellent) by A.M. Best
 - 'A+' (Strong) by S&P
 - Regional offices in Dubai, Singapore and China



Gross Written Premium





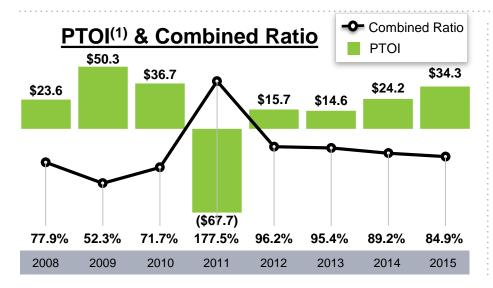
International Specialty Segment (14% of GWP)

GWP by Business Unit (2015)



About Us

- Bermuda team underwrites:
 - Property cat, short tail per risk and proportional treaty reinsurance worldwide
 - Excess casualty and professional liability for Fortune 1000 accounts
- Building diversity through international expansion:
 - Established primary operations in Brazil
 - Established operations in Eurozone
- Distributes through brokers



Gross Written Premium





4Q 2015 & Full Year 2015 Operating Results

	4Q 2015	4Q 2014
Gross Written Premiums	\$446.2	\$425.0
Net Written Premiums	308.3	312.3
Earned Premiums	345.3	338.7
Losses and Loss Adjustment Expenses	191.8	187.9
Underwriting, Acquisition and Insurance Expenses	137.7	139.9
Underwriting Income	\$15.8	\$10.9
Net Investment Income	21.7	21.9
Fee and other income (expense), net	(0.6)	(0.7)
Interest Expense	4.7	4.9
Operating Income	\$32.2	\$27.2
Net Realized Investment and Other Gains	2.1	51.5
Foreign Currency Exchange Gain (Loss)	9.9	5.0
Impairment of intangible assets	0.0	(3.4)
Income Before Taxes	\$44.2	\$80.3
Income Tax Provision	3.0	20.6
Net Income	\$41.2	\$59.7
Operating Income per Common Share (Diluted) ¹	\$0.90	\$0.76
Net Income per Common Share (Diluted)	\$1.44	\$2.07
Loss Ratio ²	55.5%	55.4%
Expense Ratio ³	39.9%	41.3%
Combined Ratio	95.4%	96.7%

	905.4 367.9 338.1
	367.9
1,402.1 1,3	
	338.1
1,371.9	
766.1	747.4
539.6	539.2
\$66.2	\$51.5
85.6	86.6
(0.7)	(0.6)
19.0	19.9
\$132.1 \$ ⁷	117.6
27.1	94.0
18.3	7.8
0.0	(3.4)
\$177.5	216.0
14.3	32.8
\$163.2 \$ ²	183.2
\$3.70	\$3.22
\$5.72	\$6.27
55.8% 5	5.9%
39.4% 4	0.3%
95.2%	6.2%



All data in millions except for per share data and ratio calculations.

⁽¹⁾ Calculated using an assumed tax rate of 20%.

⁽²⁾ Defined as Losses and Loss Adjustment Expenses / Earned Premiums.

Conservative Investment Strategy

As of December 31, 2015

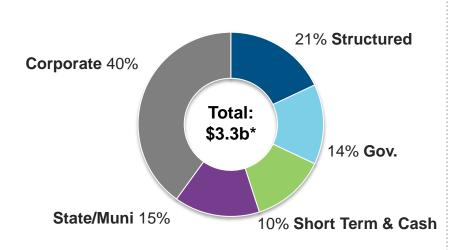
Portfolio Characteristics

- Duration of 2.2 years
- Average rating of 'A1/A+'
- Book yield of 2.8%*
- Very liquid
- Conservatively managed

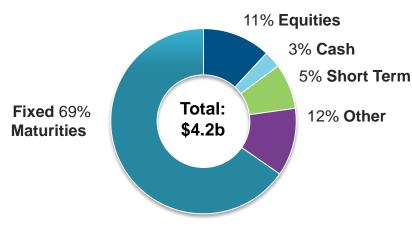
*Book yield is pre-tax & includes all fixed maturities

*Duration includes cash & equivalents

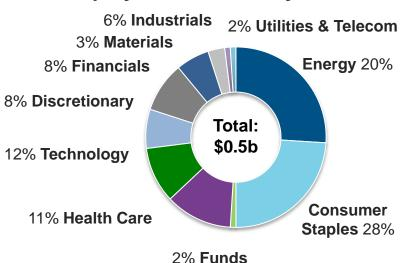
Fixed Maturities by Type



Asset Allocation



Equity Investments by Sector





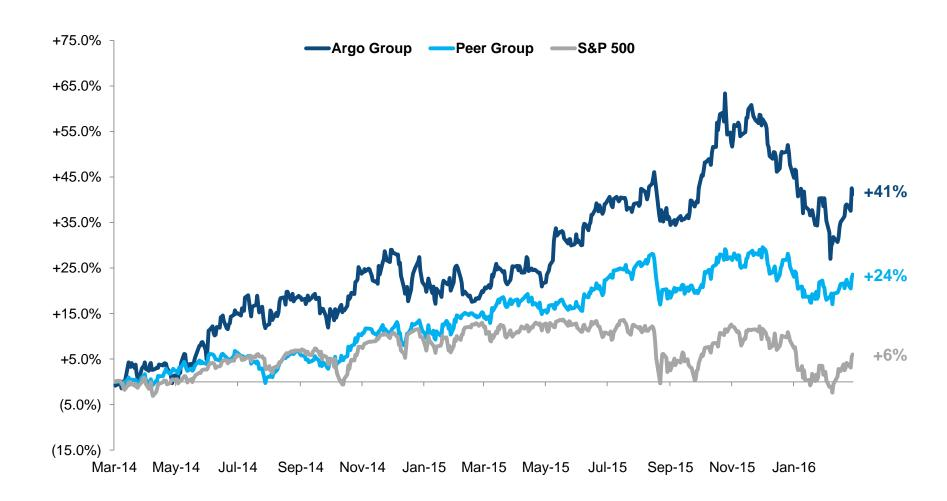
Active Capital Management

Through share repurchases and dividends, we have returned \$422 million of capital and repurchased 29% of shares outstanding from 2010 through 2015

	2010	2011	2012	2013	2014	2015	2010-2015 Total
Total Shares Outstanding	31,206,796	31,285,469	31,384,271	34,066,889	34,318,224	37,105,922	
Less: Treasury Shares	3,363,560	4,971,305	6,459,613	7,558,345	8,606,489	9,181,644	i
Net Shares	27,843,236	26,314,164	24,924,658	26,508,544	25,711,735	27,924,278	
Shares Repurchased	3,217,561	1,607,745	1,488,308	1,098,732	1,048,144	575,155	9,035,645
As % of Beg. Net Shares	10%	6%	6%	4%	4%	2%	29%
Avg. Repurchase Price per Share	\$33.05	\$30.69	\$29.89	\$41.02	\$48.45	\$51.55	\$36.04
Total Repurchased (\$m)	\$106.3	\$49.3	\$44.5	\$45.1	\$50.8	\$29.7	\$325.7
Dividends per Share	\$0.48	\$0.48	\$0.48	\$0.60	\$0.69	\$0.80 	\$3.53
Dividend Payments (\$m)	\$14.2	\$13.1	\$12.3	\$15.8	\$18.2	\$22.7	\$96.3
Repurchases + Dividends (\$m)	\$120.5	\$62.4	\$56.8	\$60.9	\$69.0	\$52.4	\$422.0



Stock Price Performance – Last 2 Years





Compelling Valuation vs. Peer Group





Well Positioned for Value Creation in 2016 and Beyond

We believe that Argo Group has potential to generate substantial value for new and existing investors

Operations

- Significant changes to premium composition completed
- Results of underwriting initiatives evident in financials
- Continue to employ and attract some of the best talent in the industry
- Incremental yield improvements can have a favorable impact on ROE

Capital

- Moderate financial leverage
- Strong balance sheet with adequate reserves and excellent asset quality

Valuation

- Compelling investment case
- Stock trading at a discount to peers
- Upside potential as past and ongoing efforts continue